we are the looks



## 6001XG.EU extreme

#### **Electronic lock**

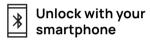
It is considered as the ideal solution for quick replacement of entry door knobs.

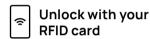
Ideal for exterior doors exposed to extreme weather conditions.

No wiring is required.

4 AA Alkaline batteries power the lock over an extended lifetime  $1^{1/2}$  years.

Works with RFID cards or optionally with BLE digital keys to unlock the lock via the guest's smartphone.





- Available in 22 colors

## Choose your color







Tungsten Elite titanium


Bright nickel

Gold









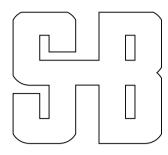


Back view Profile view

Emergency override key

Battery case





Lockmanage

#### **Features**

Software

Exposed to extreme weather conditions Indoor use Suitable for aluminum & PVC doors with narrow profiles Application to existing doors upon traditional mechanical locks Suitable for installation by adjusting holes in existing wooden doors Suitable for new doors Lockcase LATCH 60/70 Panic release Antitheft latch Deadbolt Mechanical overide key Material Zinc alloy Reader technology **RFID** Compatible upgrade to BLE Keypad compatible Requires BLE Anti-cloning technology - RFID cards Audit trial Power Supply 4XAA batteries Lithium Battery Passage mode Ability to connect with electric locks or automations Optional Finishes **Optional Handles** Frame Strike Corner / full lip

### **Optional shades**

# Supreme chromatics



Elite blackout Matte effect



**Cobalt**Metallic matte effect



**Tungsten**Metallic matte effect



Elite titanium Metallic matte effect



**Titanium**Metallic matte effect



Satin aluminum Metallic matte effect



Midnight bronze Metallic matte effect



**Burnt bronze**Metallic matte effect



**Elite FDE**Matte effect



**Desert sand**Matte effect



Bright nickel

Metallic matte effect



**Copper**Metallic matte effect

The basic color of the locks is inox satin. / Supreme chromatics shades are optional.

You can choose between:

- 22 shades
- 2 clear coatings

Choose your color

Choose your favorite shade, and color your lock the energy saver or even the room signage!

Harmonize them with the aesthetics and architecture of the space!

High corrosion resistance as well as chemical resistance!

Supreme chromatics went head-up in the salt chamber 2034 hours!



**Gold**Metallic matte effect



Elite moss Matte effect



**Olive** Matte effect



Cobalt kinetics

Metallic matte effect



Blue titanium

Metallic matte effect



NRA blue Matte effect



Blue rasberry Matte effect



**Red** Matte effect



Rose gold Metallic matte effect



White Matte effect



Clear coating Matte effect



Clear coating Gloss effect

<sup>\*</sup> The elite shades are among the most durable shades, ideal for extreme weather conditions

\*\* The clear coating is a protective varnish, ideal for outdoor conditions