



6001XG.EU

Electronic lock

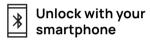
It is considered as the ideal solution for quick replacement of entry door knobs.

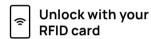
Ideal for indoor use.

No wiring is required.

4 AA Alkaline batteries power the lock over an extended lifetime $1^{1/2}$ years.

Works with RFID cards or optionally with BLE digital keys to unlock the lock via the guest's smartphone.





- Available in 22 colors

Choose your color









Elite titanium

Bright nickel

Gold











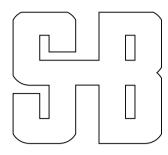
Back view

Profile view

Emergency override key

Battery case





Lockmanage

Features

Software

Exposed to extreme weather conditions Indoor use Suitable for aluminum & PVC doors with narrow profiles Application to existing doors upon traditional mechanical locks Suitable for installation by adjusting holes in existing wooden doors Suitable for new doors Lockcase LATCH 60/70 Panic release Antitheft latch Deadbolt Mechanical overide key Material Zinc alloy Reader technology **RFID** Compatible upgrade to BLE Keypad compatible Requires BLE Anti-cloning technology - RFID cards Audit trial Power Supply 4XAA batteries Lithium Battery Passage mode Ability to connect with electric locks or automations Optional Finishes **Optional Handles** Frame Strike Corner / full lip

Optional shades

Supreme chromatics



Elite blackout Matte effect



CobaltMetallic matte effect



TungstenMetallic matte effect



Elite titanium Metallic matte effect



TitaniumMetallic matte effect



Satin aluminum Metallic matte effect



Midnight bronze Metallic matte effect



Burnt bronzeMetallic matte effect



Elite FDE Matte effect



Desert sandMatte effect



Bright nickel

Metallic matte effect



CopperMetallic matte effect

The basic color of the locks is inox satin. / Supreme chromatics shades are optional.

You can choose between:

- 22 shades
- 2 clear coatings

Choose your color

Choose your favorite shade, and color your lock the energy saver or even the room signage!

Harmonize them with the aesthetics and architecture of the space!

High corrosion resistance as well as chemical resistance!

Supreme chromatics went head-up in the salt chamber 2034 hours!



GoldMetallic matte effect



Elite moss Matte effect



Olive Matte effect



Cobalt kinetics

Metallic matte effect



Blue titanium

Metallic matte effect



NRA blue Matte effect



Blue rasberry Matte effect



Red Matte effect



Rose gold Metallic matte effect



White Matte effect



Clear coating Matte effect



Clear coating Gloss effect

^{*} The elite shades are among the most durable shades, ideal for extreme weather conditions

** The clear coating is a protective varnish, ideal for outdoor conditions