# we are the looks



# E-cross e-resurrection

**Electronic lock** 

E-cross is mostly called as a "unique" lock.

Designed to adapt to all thicknesses and types of door profiles: wooden, aluminum, PVC, fire resistant, security. Perfect application to existing doors upon traditional mechanical locks.

Adjustable handles match to all mortise locks 72/85/92.

Ideal for interior or exterior doors exposed to extreme weather conditions (IP65).

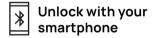
Suitable for hotel public area doors. It does not require wiring for its installation.

4 AA Alkaline batteries power the lock over an extended lifetime  $1^{1/2}$  years.

Works with RFID cards or optionally with BLE digital keys to unlock the lock via the guest's smartphone.

Optional we provide: 1) Mortise locks, centers: 72/85/92 backset 20mm to 70mm 2) Knob cylinders: 80mm to 120mm unique key / KA / master key / straight or corner strikes.

Basic color of E-cross is inox satin.



Unlock with your RFID card

— Available in 22 colors

— 5 handle designs available

# Choose your color









Inox satin Satin brass

Elite blackout

Clear coating





Back view / knob for deadbolt




Profile view

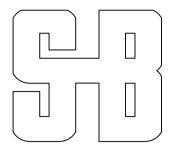


Emergency override key



Battery case





Lockmanage

### **Features**

Exposed to extreme weather conditions Indoor use Suitable for aluminum & PVC doors with narrow profiles Application to existing doors upon traditional mechanical locks Suitable for installation by adjusting holes in existing wooden doors Suitable for new doors Lockcase Panic release Antitheft latch Deadbolt Mechanical overide key Material Inox 316 Reader technology **RFID** Compatible upgrade to BLE Keypad compatible Requires BLE Anti-cloning technology - RFID cards Audit trial Power Supply 4XAA batteries Lithium Battery Passage mode Ability to connect with electric locks or automations Optional Finishes **Optional Handles** Frame Strike Software

## **Optional shades**

# Supreme chromatics



Elite\* blackout
Matte effect



Cobalt

Metallic matte effect



**Tungsten**Metallic matte effect



Elite\* titanium Metallic matte effect



**Titanium**Metallic matte effect



Satin aluminum Metallic matte effect



Midnight bronze Metallic matte effect



**Burnt bronze**Metallic matte effect



Elite\* FDE Matte effect



**Desert sand**Matte effect



Bright nickel

Metallic matte effect



**Copper**Metallic matte effect

The basic color of the locks is inox satin. / Supreme chromatics shades are optional.

You can choose between:

- 22 shades
- 2 clear coatings

Choose your color

Choose your favorite shade, and color your lock the energy saver or even the room signage!

Harmonize them with the aesthetics and architecture of the space!

High corrosion resistance as well as chemical resistance!

Supreme chromatics went head-up in the salt chamber 2034 hours!



**Gold**Metallic matte effect



Elite\* moss Matte effect



**Olive** Matte effect



Cobalt kinetics

Metallic matte effect



Blue titanium

Metallic matte effect



NRA blue Matte effect



Blue rasberry Matte effect



**Red** Matte effect



Rose gold Metallic matte effect



White Matte effect



Clear coating\* \*
Matte effect



Clear coating\* \*
Gloss effect

<sup>\*</sup> The elite shades are among the most durable shades, ideal for extreme weather conditions

\*\* The clear coating is a protective varnish, ideal for outdoor conditions