we are the looks



E-cross plus

Electronic lock

E-cross plus is one of the new models with a minimalist aesthetic!

The ability to choose from 5 different handles designs makes it fully compatible with the architecture of the space.

Robust construction and designed to adapt to all door thicknesses and types: wooden, aluminum, fire resistant, security.

Ideal for interior or exterior doors exposed to extreme weather conditions (IP65).

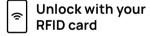
Suitable for hotel public area doors.

It does not require wiring for its installation.

4 AA Alkaline batteries power the lock over an extended lifetime $1^{1/2}$ years.

Works with RFID cards or optionally with BLE digital keys to unlock the lock via the guest's smartphone.







— Available in 22 colors


— 5 handle designs available

Choose your color









Cobalt

Satin aluminum

Burnt bronze





Back view / knob for deadbolt



Profile view

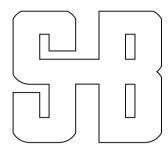


Emergency override key



Battery case





Features

reatures	
Exposed to extreme weather conditions	√
Indoor use	\checkmark
Suitable for aluminum & PVC doors with narrow profiles	√
Application to existing doors upon traditional mechanical locks	\checkmark
Suitable for installation by adjusting holes in existing wooden doors	√
Suitable for new doors	\checkmark
Lockcase	-
Panic release	\checkmark
Antitheft latch	-
Deadbolt	\checkmark
Mechanical overide key	\checkmark
Material	Abs
Reader technology	BLE
Compatible upgrade to BLE	\checkmark
Keypad compatible	\checkmark
Anti-cloning technology - RFID cards	\checkmark
Audit trial	\checkmark
Power Supply	4XAA batteries
Lithium Battery	\checkmark
Passage mode	\checkmark
Ability to connect with electric locks or automations	_
Optional Finishes	\checkmark
Optional Handles	\checkmark
Frame Strike	_
Software	Lockmanage

Optional shades

Supreme chromatics



Elite blackout Matte effect



Cobalt

Metallic matte effect



TungstenMetallic matte effect



Elite titanium Metallic matte effect



TitaniumMetallic matte effect



Satin aluminum Metallic matte effect



Midnight bronze Metallic matte effect



Burnt bronzeMetallic matte effect



Elite FDE Matte effect



Desert sandMatte effect



Bright nickel

Metallic matte effect



CopperMetallic matte effect

The basic color of the locks is inox satin. / Supreme chromatics shades are optional.

You can choose between:

- 22 shades
- 2 clear coatings

Choose your color

Choose your favorite shade, and color your lock the energy saver or even the room signage!

Harmonize them with the aesthetics and architecture of the space!

High corrosion resistance as well as chemical resistance!

Supreme chromatics went head-up in the salt chamber 2034 hours!



GoldMetallic matte effect



Elite moss Matte effect



Olive Matte effect



Cobalt kinetics

Metallic matte effect



Blue titanium

Metallic matte effect



NRA blue Matte effect



Blue rasberry Matte effect



Red Matte effect



Rose gold Metallic matte effect



White Matte effect



Clear coating Matte effect



Clear coating Gloss effect

^{*} The elite shades are among the most durable shades, ideal for extreme weather conditions

** The clear coating is a protective varnish, ideal for outdoor conditions