

Industry of Innovative Technologies





E-cross plus is one of the new models with a minimalist aesthetic!

The ability to choose from 5 different handles designs makes it fully compatible with the architecture of the space.

Robust construction and designed to adapt to all door thicknesses and types: wooden, aluminum, fire resistant, security.

Ideal for interior or exterior doors exposed to extreme weather conditions (IP65).

Suitable for hotel public area doors.

It does not require wiring for its installation.

4 AA Alkaline batteries power the lock over an extended lifetime 11/2 years.

Works with RFID cards or optionally with BLE digital keys to unlock the lock via the guest's smartphone.

ଚ

Basic color of E-cross plus is inox satin.

*	U
É	S

nlock with your martphone



Unlock with your **RFID** card


- Available in 22 colors

— 5 handle designs available

Choose your color



Elite blackout



Cobalt

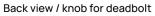


Satin aluminum









Profile view



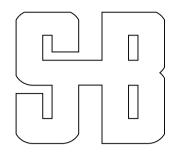


Emergency override key



Battery case





Features

Exposed to extreme weather conditions	\checkmark
Indoor use	\checkmark
Suitable for aluminum & PVC doors with narrow profiles	\checkmark
Application to existing doors upon traditional mechanical locks	\checkmark
Suitable for installation by adjusting holes in existing wooden doors	\checkmark
Suitable for new doors	\checkmark
Lockcase	-
Panic release	\checkmark
Antitheft latch	-
Deadbolt	\checkmark
Mechanical overide key	\checkmark
Material	Abs
Reader technology	BLE
Compatible upgrade to BLE	\checkmark
Keypad compatible	\checkmark
Anti-cloning technology - RFID cards	\checkmark
Audit trial	\checkmark
Power Supply	4XAA batteries
Lithium Battery	\checkmark
Passage mode	\checkmark
Ability to connect with electric locks or automations	-
Optional Finishes	\checkmark
Optional Handles	\checkmark
Frame Strike	-
Software	Lockmanage

Optional shades

Supreme chromatics



Elite* blackout Matte effect



Cobalt Metallic matte effect



Tungsten Metallic matte effect



Elite* titanium Metallic matte effect



Titanium Metallic matte effect



Satin aluminum Metallic matte effect



Midnight bronze Metallic matte effect



Burnt bronze Metallic matte effect



Elite* FDE Matte effect



Desert sand Matte effect



Bright nickel Metallic matte effect



Copper Metallic matte effect

The basic color of the locks is inox satin. / Supreme chromatics shades are optional.

You can choose between:

- 22 shades
- 2 clear coatings

Choose your color

Choose your favorite shade, and color your lock the energy saver or even the room signage!

Harmonize them with the aesthetics and architecture of the space!

High corrosion resistance as well as chemical resistance!

Supreme chromatics went head-up in the salt chamber 2034 hours!



Gold Metallic matte effect

Elite* moss Matte effect



Olive Matte effect



Cobalt kinetics Metallic matte effect



Blue titanium Metallic matte effect



NRA blue Matte effect



Blue rasberry Matte effect



Red Matte effect



Rose gold Metallic matte effect



White Matte effect



Clear coating* * Matte effect



Clear coating* * Gloss effect

* The elite shades are among the most durable shades, ideal for extreme weather conditions ** The clear coating is a protective varnish, ideal for outdoor conditions